Sani Isla Community, Rio Napo, Sucumbios, ECUADOR Entomopathogenic FUNGI of the Rio Napo Lowlands (Ecuadorian Amazon)

Susanne Sourell, João P.M. Araújo, Tatiana Sanjuan, Priscila Chaverri and Julia Simon Cardoso

Sani Isla Community is located on the borders of the Yasuní National Park and Cuyabeno Natural Reserve in the Ecuadorian Amazon rainforest. The Sani Isla Forest consists of 42,000 hectares of primary moint loward and a matching in contrast of the random random matching resolution in the resol



Fungi are grouped by the insect hosts' common English name



Ophiocordyceps sp. Hirsutella group



Ophiocordyceps australis complex

2

7

12



Ophiocordyceps australis complex

3



1

Ophiocordyceps camponoti-atricipis



Ophiocordyceps kniphofio-5 ides Polycephalomyces infected



Ophiocordyceps kniphofioides Polycephalomyces infected



6

11

16

10 **Ophiocordyceps** lloydii

Polycephalomyces

formicarum cff.



Ophiocordyceps ponerinarum



Ophiocordyceps

kniphofiodes group



Ophiocordyceps lloydii 9 var. *binata*





Ophiocordyceps unilateralis group 2

14



Nigelia *martiale* (©DW)



Polycephalomyces formicarum cff.





Ophiocordyceps

13

Nigelia martiale (©TL)





Sani Isla Community, Rio Napo, Sucumbios, ECUADOR Entomopathogenic FUNGI of the Rio Napo Lowlands (Ecuadorian Amazon)

Susanne Sourell, João P.M. Araújo, Tatiana Sanjuan, Priscila Chaverri and Julia Simon Cardoso

Sani Isla Community is located on the borders of the Yasuní National Park and Cuyabeno Natural Reserve in the Ecuadorian Amazon rainforest. The Sani Isla Forest consists of 42,000 hectares of primary moist lowland Amazonian rainforest with an annual rainfall of \sim 3,200 mm. Soils are mostly geologically young, fluvial sediments from erosion of the Andes. The forests in this area are heavily endangered by human activities such as drilling for oil and deforestation. Photos by S. Sourell, except where indicated. Produced by: S. Sourell with support from Rich C. Hoyer, Carlos Hualinga, Danny Gualinga, Cesar Licuy, Franklin Licuy and The Field Museum, Chicago, USA. [susanne.sourell@yahoo.com] [fieldguides.fieldmuseum.org] [1136] version 1 3/2019



Nigelia martiale



Ophiocordyceps curculionum s.l. (©DW)

21



Ophiocordyceps *curculionum* complex



Ophiocordyceps gracilioides (©TL)



2

Ophiocordyceps melolonthae (©CP)




24 **Ophiocordyceps** melolonthae complex (©CP)





Ophiocordyceps dipterigena (©TL)

25



Ophiocordyceps dipterigena



Ophiocordyceps aff. dipterigena





28



Beauveria acridophila



Beauveria locustiphila

30



Beauveria locustiphila

31



32 **Ophiocordyceps** amazonica




Beauveria

acridophila

Ophiocordyceps amazonica









Akanthomyces tuberculatus s.l.

Sani Isla Community, Rio Napo, Sucumbios, ECUADOR

Entomopathogenic FUNGI of the Rio Napo Lowlands (Ecuadorian Amazon)

Susanne Sourell, João P.M. Araújo, Tatiana Sanjuan, Priscila Chaverri and Julia Simon Cardoso

Sani Isla Community is located on the borders of the Yasuní National Park and Cuyabeno Natural Reserve in the Ecuadorian Amazon rainforest. The Sani Isla Forest consists of 42,000 hectares of primary moist lowland Amazonian rainforest with an annual rainfall of \sim 3,200 mm. Soils are mostly geologically young, fluvial sediments from erosion of the Andes. The forests in this area are heavily endangered by human activities such as drilling for oil and deforestation. Photos by S. Sourell, except where indicated. Produced by: S. Sourell with support from Rich C. Hoyer, Carlos Hualinga, Danny Gualinga, Cesar Licuy, Franklin Licuy and The Field Museum, Chicago, USA. [susanne.sourell@yahoo.com] [fieldguides.fieldmuseum.org] [1136] version 1 3/2019



Akanthomyces tuberculatus s.l.



Blackwellomyces cardinalis (©JP)



Cordyceps tenuipes





Calcarisporium sp.

Hemiptera Sternorrhyncha - Scale insects -



Ophiocordyceps sp. Hirsutella group 40



fulgoromorphila

41





Ophiocordyceps aff. fulgoromorphila



Ophiocordyceps aff. fulgoromorphila



Moelleriella

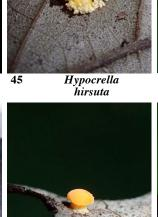
48



Hyperdermium

49 Moelleriella ochracea

44





Moelleriella phyllogena



Moelleriella

cf. cornuta

46

turbinata




47

Arachnida - Spiders / Harvesters -



caloceroides (©JP)



disjuncta

50



Sani Isla Community, Rio Napo, Sucumbios, ECUADOR

Entomopathogenic FUNGI of the Rio Napo Lowlands (Ecuadorian Amazon)

Susanne Sourell, João P.M. Araújo, Tatiana Sanjuan, Priscila Chaverri and Julia Simon Cardoso

Sani Isla Community is located on the borders of the Yasuní National Park and Cuyabeno Natural Reserve in the Ecuadorian Amazon rainforest. The Sani Isla Forest consists of 42,000 hectares of primary moint lowand Amazonian rainforest with an annual rainfall of $\sim 3,200$ mm. Soils are mostly geologically young, fluvial sediments from erosion of the Andes. The forests in this area are heavily endangered by human activities such as drilling for oil and deforestation. Photos by S. Sourell, except where indicated. Produced by: S. Sourell with support from Rich C. Hoyer, Carlos Hualinga, Danny Gualinga, Cesar Licuy, Franklin Licuy and The Field Museum, Chicago, USA. [susanne.sourell@yahoo.com] [fieldguides.fieldmuseum.org] [1136] version 1 3/2019



Cordyceps 53 caloceroides



Cordyceps nidus



Cordyceps nidus



Gibellula leiopus

56



Gibellula cf. pulchra

57



58 **Ophiocordyceps** engleriana



Ophiocordyceps engleriana



gonylepticida





Beauveria diapheromeriphila



62 Beauveria diapheromeriphila



66 **Ophiocordyceps** sphecocephala group

67



Sani Isla Forest



humbertii (©CP)



Sani Isla Forest

68

64

Ophiocordyceps sp. Hirsutella group



Rio Napo river Parque Nacional Yasuní



Ophiocordyceps sp. Hirsutella group

65

Acknowledgements

We would like to express our We would like to express our thanks to Nigel Hywel-Jones for the identifications contributed, Jens Petersen (JP), Thomas Laessoe (TL), Daniel Winkler (DW) and Carlos Padilla (CP) to permit use of their pictures.

Further we are grateful to Rich C. Hoyer, Carlos Hualinga, Danny Gualinga, Cesar Licuy and Franklin Licuy for the assistance in the field as well as the team of Sani Lodge and Mercedes Rivadeneira for the great hospitality.

Notice

None of the fungi in this guide were analyzed microscopically and identification of genus and species were based on photographs.